


1 x 1 x 1 x



Step 2 of 28





Step 3 of 28











Step 6 of 28






1x
2x
1x



Step 8 of 28





1x
2x
1x



Step 10 of 28





Step 11 of 28





Step 12 of 28







Step 14 of 28








Step 16 of 28









Step 18 of 28




Step 19 of 28





Step 20 of 28






Step 21 of 28





Step 22 of 28




1x 2x 1x








Step 25 of 28

















Part List



Disclaimer:

Feel free to use these instructions to make your own iPad stand. Don't sell these instructions or the finished model.